#### **Music Merit Badge Resources**

#### Communication & follow up meeting with your merit badge counselor

It is important that we follow our Youth Protection Guidelines. You can email or text me if you copy another adult. You can also call me directly with questions if another adult is present. I recommend your parent, guardian or scoutmaster. Also, we will need to set up a zoom meeting or phone call to complete some of the requirements so make plans for one of your parents or another adult to be present when we do. If possible, I would like to complete all the one-on-one items at the same time since I will need to meet with multiple scouts. Please complete any homework items that you must do on your own before we meet.

#### **Music Merit Badge Pamphlet**

Purchasing this is optional but is recommended. It contains the requirements and covers a variety of topics to help you complete the requirements as well as some additional information. The topics include some music terminology, different styles of music, choosing an instrument & instructor, the 5 general types of instruments, how to lead a group, composing music for beginners, 4 ideas for making an instrument, cataloging a music collection, etc. A paper copy can be purchased for \$4.99 at the Mount Baker Council Scout Store. You can also purchase an electronic version through Amazon for about the same price.

#### **Music Merit Badge Requirements**

https://scoutbook.scouting.org/mobile/references/boy-scouting/merit-badges/music-merit-badge-requirements.asp

#### **Music Merit Badge Worksheet**

http://www.usscouts.org/mb/worksheets/Music.pdf

#### Requirement 4, option B – Compose a piece of music (1 of 3 options)

The last page of the Music Merit Badge Worksheet (see above link) is a page full of music lines that you can use for your composition.

#### Requirement 4, option C - Making an Instrument (1 of 3 options)


- 4 ideas in the Music Merit Badge Pamphlet (above): Bamboo Xylophone, Sansa (thumb piano),
   Gourd Rattle or Panpipes
- https://lifestyle.howstuffworks.com/crafts/seasonal/musical-instruments-for-kids.htm#pt6
- https://www.pinterest.com/maestroclassics/homemade-musical-instruments/


#### Requirement 1 – Sing or play a song or hymn chosen by your counselor


I have chosen 'My Country Tis' of Thee' as the song that I would like for you to perform. Some of you may choose to sing and others may choose to use an instrument. I will even accept whistling if you use the appropriate notes, rhythm & dynamics. I have included 4 versions in different keys (below) to give you options. If the music has both a treble & bass clef, you should sing or play the notes on the upper, treble clef, line although you can choose to play both lines if you are using a piano.


I will not have you perform the song during our initial zoom meeting, but I am sending it to you now so that you can prepare. Let me know if you have any questions or concerns.

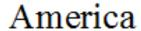
## America My Country, 'Tis of Thee











### My Country, 'Tis of Thee

Samuel Francis Smith, lyrics

British National Anthem, tune










Edition Copyright © 2012 Music-for-Music-Teachers.com All Rights Reserved

# My Country Tis' Of Thee



Copyright 2012 © Piano Pronto Publishing www.pianopronto.com



# America My Country, 'Tis of Thee

#### Samuel Francis Smith

